# THE TALMAX FRAMED 72-CELL MODULE

## 72 CELL MULTICRYSTALLINE MODULE

## **320-335W** POWER OUTPUT RANGE

**17.3%** MAXIMUM EFFICIENCY

0~+5W POSITIVE POWER TOLERANCE

Founded in 1997, Trina Solar is the world's leading comprehensive solutions provider for solar energy. we believe close cooperation with our partners is critical to success. Trina Solar now distributes its PV products to over 60 countries all over the world. Trina is able to provide exceptional service to each customer in each market and supplement our innovative, reliable products with the backing of Trina as a strong, bankable partner. We are committed to building strategic, mutually beneficial collaboration with installers, developers, distributors and other partners.

### Comprehensive Products And System Certificates

IEC61215/IEC61730/UL1703/IEC61701/IEC62716 ISO 9001: Quality Management System ISO 14001: Environmental Management System ISO14064: Greenhouse gases Emissions Verification OHSAS 18001: Occupation Health and Safety Management System



	$\square$
E	

### Ideal for large scale installations

• High powerful footprint reduces installation time and BOS costs • 1000V UL/1000V IEC certified



## One of the industry's most trusted modules

- Field proven performance
- Strong, reliable supplier



### Highly reliable due to stringent quality control

- Over 30 in-house tests (UV, TC, HF, and many more)
- In-house testing goes well beyond certification requirements
- PID resistant
- 100% EL double inspection



## Certified to withstand the most challenging environmental conditions

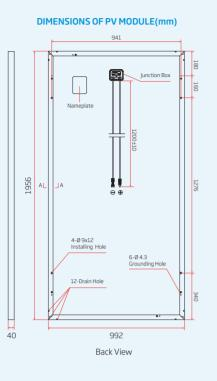
- 2400 Pa wind load
- 5400 Pa snow load
- 35 mm hail stones at 97 km/h

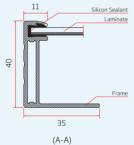


## TALLMAX

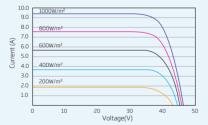
## FRAMED 72-CELL MODULE



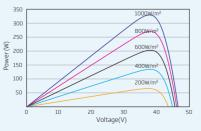




#### I-V CURVES OF PV MODULE(335W)



P-V CURVES OF PV MODULE(335W)





#### **ELECTRICAL DATA (STC)**

Peak Power Watts-P <sub>MAX</sub> (Wp)*	320	325	330	335
Power Output Tolerance-P <sub>MAX</sub> (W)	0 ~ +5			
Maximum Power Voltage-V <sub>MPP</sub> (V)	37.1	37.2	37.3	37.6
Maximum Power Current-Impp (A)	8.63	8.76	8.87	8.91
Open Circuit Voltage-V∞ (V)	45.8	45.9	46.1	46.3
Short Circuit Current-Isc (A)	9.10	9.25	9.38	9.39
Module Efficiency $\eta_m$ (%)	16.5	16.8	17.0	17.3

STC: Irradiance 1000W/m<sup>2</sup>, Cell Temperature 25°C, Air Mass AM1.5. \*Measuring tolerance:  $\pm$ 3%.

## ELECTRICAL DATA (NOCT) Maximum Power-PMAX (Wp) 238 242 246 249

(inp)	250	2.12	2.0	2.13
Maximum Power Voltage- $V_{\text{MPP}}(V)$	34.4	34.5	34.6	34.9
Maximum Power Current-I <sub>MPP</sub> (A)	6.91	7.02	7.11	7.14
Open Circuit Voltage-Voc (V)	42.5	42.6	42.7	42.9
Short Circuit Current-Isc (A)	7.35	7.47	7.57	7.58

NOCT: Irradiance at 800W/m<sup>2</sup>, Ambient Temperature 20°C, Wind Speed 1m/s.

MECHANICAL DATA	
Solar Cells	Multicrystalline 156.75 × 156.75 mm (6 inches)
Cell Orientation	72 cells (6 × 12)
Module Dimensions	1956 × 992 × 40 mm (77.0 × 39.1 × 1.57 inches)
Weight	22.5 kg (49.6 lb)
Glass	3.2 mm (0.13 inches), High Transmission, AR Coated Tempered Glass
Backsheet	White
Frame	Silver Anodized Aluminium Alloy
J-Box	IP 67 or IP 68 rated
Cables	Photovoltaic Technology Cable 4.0mm <sup>2</sup> (0.006 inches <sup>2</sup> ),
	1200 mm (47.2 inches)
Connector	MC4 Compatible*
* Please refer to regional datasheet for specified connector	

\*Please refer to regional datasheet for specified connector

#### **TEMPERATURE RATINGS**

NOCT (Nominal Operating Cell Temperature)	44°C (±2°C)
Temperature Coefficient of PMAX	- 0.41%/°C
Temperature Coefficient of Voc	- 0.32%/°C
Temperature Coefficient of Isc	0.05%/°C

#### WARRANTY

- 10 year Product Workmanship Warranty
- 25 year Linear Power Warranty

(Please refer to product warranty for details)

#### MAXIMUM RATINGS

Operational Temperature	-40~+85°C
Maximum System Voltage	1000V DC (IEC)
	1000V DC (UL)
Max Series Fuse Rating	15A
(DO NOT connect Fuse in Combiner Box with two or more strings in parallel connection)	

#### PACKAGING CONFIGURATION

- Modules per box: 27 pieces
- Modules per 40' container: 648 pieces

CAUTION: READ SAFETY AND INSTALLATION INSTRUCTIONS BEFORE USING THE PRODUCT. © 2017 Trina Solar Limited. All rights reserved. Specifications included in this datasheet are subject to change without notice. Version number: TSM\_EN\_2017\_A www.trinasolar.com